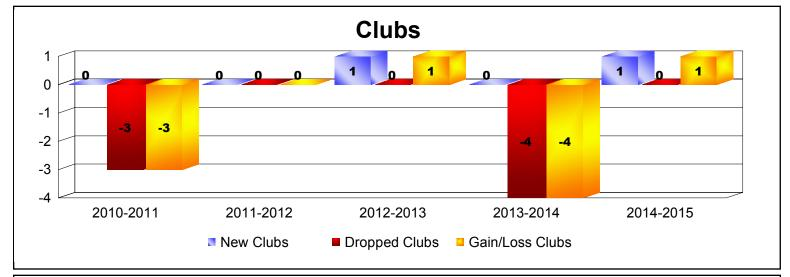
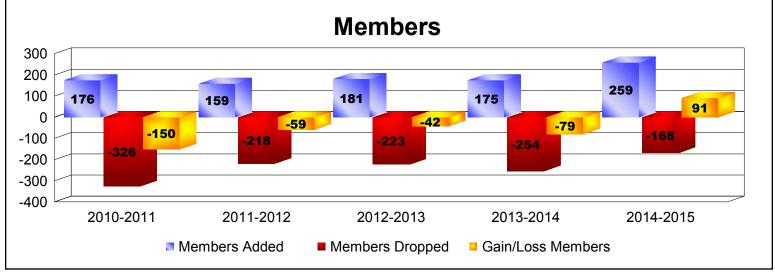
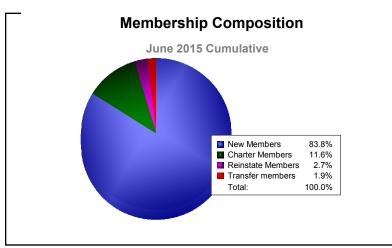
District 1 A

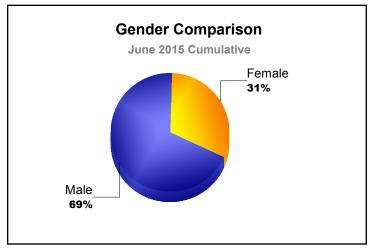
As of June 2015 Cumulative

Year	New Clubs	Dropped Clubs	Gain/ Loss Clubs	New Members	Charter Members	Reinstate Members	Transfer Members	Total Member Added	Total Members Dropped	Gain/ Loss Members
2010-2011	0	-3	-3	150	0	21	5	176	-326	-150
2011-2012	0	0	0	135	0	23	1	159	-218	-59
2012-2013	1	0	1	138	33	6	4	181	-223	-42
2013-2014	0	-4	-4	162	0	5	8	175	-254	-79
2014-2015	1	0	1	217	30	7	5	259	-168	91
Average	0	-1	-1	160	13	12	5	190	-238	-48









MBR0065 Page 1 of 1 7/23/2015 9:07:05AM